180 ATJ



TECHNICAL DATA SHEET



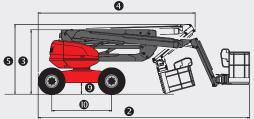


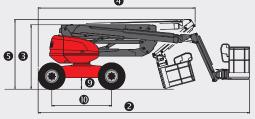
180 ATJ

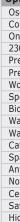
	180 ATJ
Working height	18.15 m
Platform height	16.15 m
Articulation height	7.41 m
Outreach	10.62 m
Jib tilting	+70°/-70°
Basket rotation	+90°/-90°
Turret rotation	355°
Capacity	230 kg
Number of persons (indoor/outdoor)	2/2
Basket (width and length)	1.80 x 0.80 m
1. Overall width	2.28 m
2. Overall length	7.64 m
3. Overall height	2.46 m
4. Overall length when folded	5.59 m
5. Overall height when folded	2.66 m
6. Inside turning circle	1.39 m
7. Outside turning circle	3.71 m
8. Turning Radius (basket)	6.89 m
9. Ground clearance	40.5 cm
10. Wheelbase	2.43 m
Speed of forward movement	7.2 kph
Working speed	0.80 kph
Maximum slope accessible	33%
Maximum tilt	5° - 9%
Tyres	18"
Driving wheels	4
Steering/directional wheels	4
Weight (varies according to options & standards of the country)	7550 kg
Engine	KUBOTA V1505-E3B
Power	35.1 HP
Environmental noise (LwA)	101 dB

3	2	1	0	1	2	3	4	5	6	7	8	9	10	11
	-	-	-		-	-	-	_	_	-	-	+	_	19
														11
														1
			1_						\leftarrow	t	t			П
			4		6					\leftarrow	+	+	+	1
			+-		POI	ᄣ	_				L	\perp	<u> </u>	1
			1	1	/	P	H							1
				R			=					1		П
			İ	$/\!/$								7	+	1
			i,	//								,	+	1:
			14	/									\setminus	1
			1//											1
			//										1	
		/											-	!
			1									gI	╗┞	+
		\\\\\\\\\\\\\\\\\\\\\\\\\\\\\\\\\\\\\\		_		_					-	_اس	╝┟	<u> </u>
		Ų												Ι,
			M											
			1	4									H	+:
			/	2									H	+
			Mh	/								R)T	п	<u> </u>
		rV	/H/ /	_	16								Ц	
			Z	2	3				Í.	All I	_	_		Ι.
		~		0							H		1	
3	2				2	.3	4	5	6	7		-	10	11









Audible and visual display alarm for excessive slope

Standard equipment Proportional levers 4 simultaneous movements

Front axle limited slip differential On Board diagnostics Hour meter

Fuel gauge with low level warning

Code protected machine Set Up Hooks for sling loading/lifting

Protective cover with optional locking

4 wheel drive

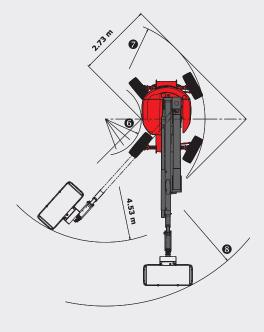
4 wheel steer Wheels crab position Foam filled tyres Differential Lock

Tool box

Electric pump Predisposition 230V Operator Presence Pedal

Horn Beacon

Optional equipment
Oscillating axle
Continuous rotation
Onboard generator (3.50 kVA)
230V power input with differential circuit-breaker
Predisposition compressed air
Predisposition of water
Working light
Special paint
Biodegradable oil
Warning alarm for all movements
Warning travel alarm
Catalytic convertor
Spark arrester and overun valve
Anti theft code
Non marking tyres
Certificate of verification
Safety harness
High capacity battery



This brochure describes versions and configuration options for MANITOU products which may be fitted with different equipment. The equipment described in this brochure may be standard, optional or not available depending on version. MANITOU reserves the right to change the specifications shown and described at any time and without prior warning. The mandature is not liable for the specifications given. For more information, contact your MANITOU dealer. Non-contractual document. Product descriptions may differ from actual products. List of specifications is not comprehensive. The logos and visual identity of the company are the property of MANITOU and may not be used without authorisation. All rights reserved. The photos and diagrams contained in this brochure are provided for information only.

MANITOU BF SA - Limited company with board of directors - Share capital: 39,547,824 euros - 857 802 508 RCS Nantes

